PAPER • OPEN ACCESS

New insights into the influence of turbines on the behaviour of migrant birds: implications for predicting impacts of offshore wind developments on wildlife

To cite this article: J Robinson Willmott et al 2023 J. Phys.: Conf. Ser. 2507 012006

View the article online for updates and enhancements.

You may also like

- <u>Signal quality in cardiorespiratory</u> monitoring Gari D Clifford and George B Moody
- Research on saliency detection method based on depth and width neural network Guanqi He and Guo Lu
- Pd/Au Thin Film: Design, Fabrication and Characterization for Their Biosensing Applications

Fatemeh Fathi and Xiangqun Zeng



245th ECS Meeting

San Francisco, CA May 26–30, 2024

PRiME 2024 Honolulu, Hawaii October 6–11, 2024 Bringing together industry, researchers, and government across 50 symposia in electrochemistry and solid state science and technology

Learn more about ECS Meetings at http://www.electrochem.org/upcoming-meetings



Save the Dates for future ECS Meetings!

New insights into the influence of turbines on the behaviour of migrant birds: implications for predicting impacts of offshore wind developments on wildlife

2507 (2023) 012006

J Robinson Willmott¹, G Forcey¹, and M Vukovich¹

¹Normandeau Associates, Inc., Gainesville, Florida, USA

E-mail: jwillmott@normandeau.com

Abstract. Knowledge of the movement and behaviour of birds and bats around turbines in the offshore marine environment is critical for assessing the environmental impacts of offshore wind developments in the eastern USA. To address the problem of gathering high-quality, long-term data on these species in this remote environment, we designed a multi-sensor system that was recently deployed for 6 months in 2021 and 2022. Two Acoustic and Thermographic Offshore Monitoring (ATOMTM) systems were deployed on wind turbines 23 nautical miles off the coast of Virginia, USA. The systems were operational during the day and night and recorded 1,581 detections of birds and bats, with 99% of detections occurring in the fall. Most detections were of birds, including 5 shorebird species, 3 gull species, 1 tern species, 3 raptor species, 1 woodpecker species, and 18 passerine species. Skuas, corvids, and swallows were also observed. There were 521 detections of bats. Differences between species detected and identified in each sensor confirms that a multi-sensor approach for monitoring is beneficial. There were no observed collisions; two individuals (1 bird and 1 bat) suffered air displacement, causing them to fall, but they recovered and continued flying. ATOM also collected novel data on insects, tracking over 7,000 insects around the turbine rotor swept zone and revealed foraging behaviour in 596 of the 1,581 bird and bat detections. Offshore wind turbines thus provide potential sites for perching and foraging. Although these turbine sites provide a new opportunity to feed, which may be beneficial for insectivores and omnivores in enabling them to reach migration destinations in better condition, the consequences of a potentially delayed arrival are unknown (positive, negative, or neutral). Overall, our approach produced the first detailed insights into terrestrial land bird and bat activity around offshore turbines, providing novel information on changes in behaviour when turbine blades are moving and during higher wind speeds. Moreover, our data show that foraging activity appears to be conducted with an awareness of the moving blades and in safe zones close but parallel to blade movements. We recorded 113 observations of activity within 10 m of the moving blades and 70 observations where interactions with moving turbine blades were within 1 m; we call these latter avoidance measures nanoavoidance. No collisions were observed.

1. Introduction

The offshore wind industry in the USA has a goal of 30 gigawatts (GW) of deployed offshore wind by 2030 [1], with a currently predicted capacity of 86 GW expected by 2050 [2]. The principal areas of development include the eastern seaboard from Maine to North Carolina, the central and western Gulf of Mexico, and several areas along the Pacific coast and Hawaii.

As part of the National Environmental Policy Act (NEPA) process, the US Fish and Wildlife Service (USFWS) and Bureau of Ocean Energy Management (BOEM) are responsible for evaluating and

Content from this work may be used under the terms of the Creative Commons Attribution 3.0 licence. Any further distribution of this work must maintain attribution to the author(s) and the title of the work, journal citation and DOI. Published under licence by IOP Publishing Ltd

determining how proposed offshore wind energy development in federal waters could impact species listed under the Endangered Species Act and Migratory Bird Treaty Act through completion of a Biological Assessment. During the permitting process, agencies request developers to complete research on wildlife within the area of development to fill knowledge gaps and assess risk.

In terms of species diversity and abundance, birds and bats constitute two groups of potential concern in the offshore environment. Broadly, birds include diurnal and nocturnal migrants, moving to and from overwintering and breeding sites, and resident seabirds. Migrant shorebird and songbird species are of particular interest because they are small and often migrate nocturnally, and little is known of their movements and use of offshore environments. Few datasets exist for understanding the movements of terrestrial land birds offshore. A dataset collected 29 miles offshore North Carolina, USA, in 2012–2013 is one of few publicly available reports and contains detections of 26 species of terrestrial land birds [3]. This study shows seasonality, weather, and wind speeds as being the main drivers of bird activity. Otherwise, there are limited data on migrant land bird individuals from gps- and vhf-tagged birds on movebank.org and motus.org. None of these datasets contain data on bird and bat behaviours around operational turbines. Similarly, although bats are known to be found offshore and the drivers of activity appear to be similar to those of birds (such as seasonality, weather, and wind speeds [4], [5], [6], [7]), activity and behaviour at operational offshore turbines is under-studied.

During both construction and operation, offshore wind developments may impact bird populations directly through mortality from collisions and indirectly through displacement or attraction, which may affect population fitness [8], [9], [10], [11], [12], [13]. Bird collisions with offshore wind turbines appear to be rare [14], [15], [16], but relevant studies are very limited due to logistical difficulties, and, in particular, very little is known about collision impacts on small bird species. More broadly, there is a strong need to better understand how birds interact with and are influenced by wind turbines daily and at small scales. The goal of this study was to provide the most detailed data to date on bird movements in the vicinity of offshore wind turbines and document bird behaviour around turbine blades (and possible collisions with turbines) using a novel multi-sensor system.

2. Approach

We designed a system with multiple sensors to collect information about bird and bat activity in the rotor-swept zone (RSZ) of offshore turbines. The Acoustic and Thermographic Offshore Monitoring (ATOMTM) system combines four types of wildlife sensors analysed in combination: thermal cameras operating in stereo, a visible-light camera to allow species identification during the day, acoustic detectors for birds and bats, and a VHF receiver to detect birds fitted with VHF radio tags. The system is deployed on platforms underneath offshore wind turbines and continually collects data within the RSZ and the vicinity of the wind turbine during the monitoring period. The core ATOM components are mounted to a chassis attached to the turbine platform, the location of which is optimised for the best available view of the RSZ without constraining turbine maintenance operations. Acoustic detectors and VHF antennas are mounted away from the chassis (Figure 1).

Two ATOM systems were deployed on two adjacent turbines in the Dominion Energy Research lease area 23 nautical miles off the Virginia coast (Figure 2). The systems were deployed from 1 April to 15 June 2021, 15 August to 31 October 2021, and 15 January to 15 March 2022. Despite a remote connection via satellite modem, the connection speed and data transfer limits precluded us from remotely transferring data; nevertheless, the satellite connection was used to monitor system functionality and institute remote repairs when required. Data retrieval was done manually by swapping drive boxes and data storage cards every few months.

2507 (2023) 012006 doi:10.1088/1742-6596/2507/1/012006



Figure 1. ATOM systems deployed on offshore turbines showing camera box (left) and acoustic sensors (right).

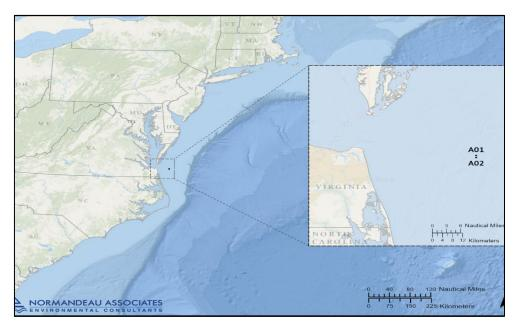


Figure 2. Location of the two Dominion Energy wind turbines off the coast of Virginia.

We reviewed 100% of video data using a combination of automatic target detection software and manual review of potential targets using our online data portal and analysis tool (ReMOTe). Using ReMOTe, analysts simultaneously reviewed both thermal and visible-light video. Determinations of target-type and behaviour were saved automatically into a central database. Birds and bats were sent to taxonomic experts (>10 years of experience) for identification when individuals were detected by both the thermographic and the visible-light video. Identifications were made to the lowest taxonomic level possible. Birds and bats marked as unidentified were those that were only recorded in the thermographic cameras or those for which key morphological characteristics needed for identification were not clear in the visible-light camera. During identification, it was also noted whether the turbine blades were moving and behavioural observations were noted as the following: Attraction (individual comes to check-out turbine then continues); Hawking (sallies from perch on short flights to capture flying insects); Aerial foraging (prolonged continuous flight capturing prey items); Monopole gleaning (taking insects off the turbine monopole); Microavoidance (blade interactions when blades are moving); Low patrol (direct flight below the RSZ); Flyover (very high

flight visible above turbine, usually large birds for detection reasons); Thermaling (no flapping); and Perching.

Flight height and speed calculations were based on a track detection and particle analysis process within the stereo-thermographic video. Once tracks from the left and right cameras were paired, the distance of the object from the cameras was determined from the relative position of the object in each camera. Object velocities were determined by comparing location in sequential video frames. It was not possible to calculate distance and speed if targets were detected in only one camera in the stereo pair.

Insect detections were quantified along with bat and bird activity for the monitoring period. We examined relationships of insect detections with bird and bat detections by using Spearman's rank correlations.

Bird and bat acoustic data were reviewed by expert acousticians, and calls were ascribed to the lowest taxonomic level possible. Tag information from the VHF receivers were uploaded to the Motus website (Motus Wildlife Tracking System; motus.org) and were processed on motus.org.

To relate bat and bird activity to weather variables, we used modeled wind speed, wind direction, temperature, and sea level pressure data from StormGeo [17]. Weather variables were related to the bird and bat data by matching the animal detection timestamps to the closest value found in the weather data.

3. Results

The system was reliable throughout deployment with a few notable challenges: during the spring, there was a system short that caused 3 weeks of lost data on ATOM 2 (A02), and during the winter, a satellite modem was damaged by water intrusion preventing remote repair of a disk storage issue on ATOM 1 (A01), causing 15 days of lost data. Minor issues such as software bugs could be fixed remotely via satellite modem. Other periods of downtime were small and could mostly be attributed to power outages at the turbine, during which time the blades were not spinning.

Across all ATOM sensors and the entire monitoring period, there were 1,581 detections of birds and bat detections (521 bats, 1,011 birds, and 49 bird/bat) and over 7,000 insect detections. Bird detections included 5 shorebird species, 3 gull species, 1 tern species, 3 raptor species, 1 woodpecker species, and 18 passerine species. Skuas, corvids, and swallows were also identified but no individuals were identified to species (see Table A1). Of the bird detections, 522 occurred at turbine A01 and 489 occurred at A02 and most occurred during the fall, with only 9 birds observed in the spring and 5 during the winter. Only 2 bat detections occurred in spring and the remaining 519 detections occurred in fall; no bats were detected in winter. Bat detections include three species: Silver-haired Bat (*Lasionycteris noctivagans*), Hoary Bat (*Lasiurus cinereus*), and Eastern Red Bat (*Lasiurus borealis*) (see Table A1). Insects included many butterflies and moths (Lepidoptera) and dragonflies (Odonata), although only a few detections were identified to species. Insect detections occurred during all monitoring periods.

Most detections were recorded by video sensors (n=1,085; 70.9%) followed by acoustic detections (n=443, 28.9%) with only 0.2% made by the Motus receivers (n=3) (see Table A1). Ninety-one percent of bird detections and 45% of bat detections were during the day (Figure 3). Birds were active at lower median wind speeds compared to bats and insects, while insects were active at a higher median wind speed and a wider range of wind speeds than birds or bats (Figure 4). Bird activity dropped sharply at wind speeds above 5 m/s (Figure 5) and was minimal above 8 m/s, while bat activity dropped sharply above 6 m/s and was minimal above 10 m/s (Figure 6). Bird, bat, and insect activity occurred within similar temperature ranges (Figure 7). Birds were primarily active in air temperatures of $19-22^{\circ}C$ (Figure 8), while bats were primarily active between 20 and $24^{\circ}C$ (Figure 9).

Boxplots (Figure 4 and Figure 7) show the distribution of data among the animal types. The dark horizontal line is the median wind speed, and the box represents the middle 50% of data values. The lines above and below the box represent the data points that are within 1.5 times the length of the box above or below the box. Data beyond this range are shown as individual points.

2507 (2023) 012006 doi:10.1088/1742-6596/2507/1/012006

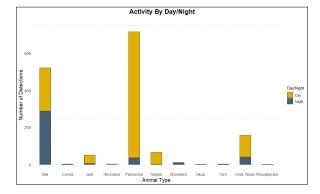


Figure 3. Day and night activity by bird and bat species groups.

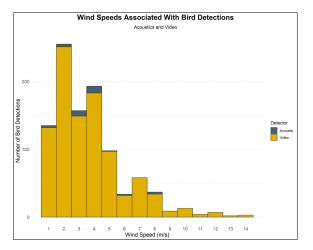


Figure 5. Number of bird detections at various wind speeds at the Coastal Virginia Offshore Wind Pilot Project.

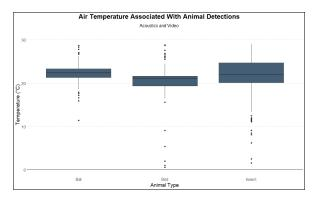


Figure 7. Bird, bat, and insect activity in relation to ambient air temperature.

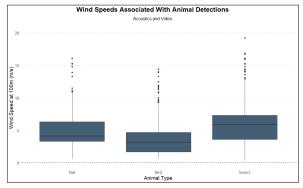


Figure 4. Bird, bat, and insect activity in relation to wind speed at 100 m above sea level.

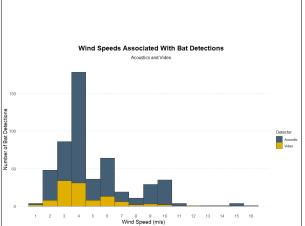


Figure 6. Number of bat detections at various wind speeds at the Coastal Virginia Offshore Wind Pilot Project.

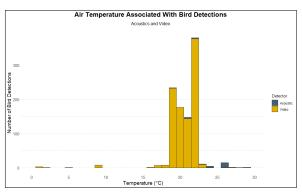
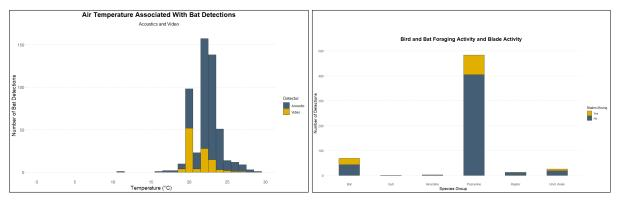


Figure 8. Number of bird detections at various air temperatures at the Coastal Virginia Offshore Wind Pilot Project.

Foraging in general was the most frequently observed behaviour (n=596 detections), executed by 21 bird species/groups and 2 bat species/group (Table 1). Aerial foraging (n=463) was the most frequently

WindEurope Annual Event 2023 **IOP** Publishing Journal of Physics: Conference Series 2507 (2023) 012006 doi:10.1088/1742-6596/2507/1/012006

observed, followed by hawking (n=104) and monopole gleaning (n=29). Perching was sometimes associated with hawking or, in the case of Peregrine Falcons (Falco peregrinus), with resting and plucking prey. Feathers were observed drifting across the camera when a Peregrine Falcon was staying at the turbine, and remains of a freshly plucked corpse of a Dickcissel (Spiza americana) was found at the turbine the following day. Peregrine Falcons were seen patrolling the turbines (Figure 11). For both birds and bats detected by video, most foraging was associated with non-moving blades (n=483; 81%) (Figure 10; Figure 12) despite the blades spinning an estimated 81% of the time based on review of wind regime data and a cut-in speed of 5.0 m/s for the turbines. Foraging behaviours on Figure 10 include aerial foraging, hawking, and monopole gleaning.



Wind Pilot Project.

Figure 9. Number of bat detections at various air Figure 10. Number of foraging observations of bird temperatures at the Coastal Virginia Offshore and bat species groups when the blades were and were not moving.

Common Name	ommon Name Scientific Name		Scientific Name			
Peregrine Falcon	rine Falcon Falco peregrinus		Setophaga fusca			
Hirundine species		Palm Warbler	Setophaga palmarum			
Brown Creeper	Certhia americana	Pine Warbler	Setophaga pinus			
Winter Wren	Troglodytes hiemalis	Yellow-rumped Warbler	Setophaga coronata			
Wren species		Setophaga species				
American Robin	Turdus migratorius	Parulidae species				
Blue-winged Warbler	Vermivora cyanoptera	Rose-breasted Grosbeak	Pheucticus ludovicianus			
Black-and-white Warbler Mniotilta varia		Passerine species				
American Redstart	Setophaga ruticilla	Unidentified bird species				
Cape May Warbler	Setophaga tigrina	Eastern Red Bat	Lasiurus borealis			
Magnolia Warbler	Setophaga magnolia	Bat species				
Bay-breasted Warbler	Setophaga castanea					

There were 70 observations of microavoidance from 18 species or species group (Table 2), where activity involved avoiding moving turbine blades. Microavoidance has been defined as a "bird behavioural responses to single blade(s) within the RSZ (including a 10-m buffer); it is considered as the bird's 'last-second' action taken to avoid collision" [16]. In our study, these 70 observations were individuals that manoeuvred around the turbine blades using similar behaviours as defined in Skov et al. [16]. These include an adjustment of direction where the bird or bat flies parallel to the rotor (n=39; bat=14, bird=25) (Figure 15), non-visible-adjustment where the bird or bat moves through the moving blades (n=19; bat=6, bird=13) (Figure 14), or avoidance involving an adjustment of speed where the bird or bat stalls flight with only slight adjustment of direction while waiting for the blade to pass (n=12;

bat=6, bird=6) (Figure 13). With avoidance involving adjustments in speed and direction, the bird or bat would afterwards either go through the blades or fly away from the turbine. Of the 113 foraging flights involving manoeuvring while the blades were moving, 6 were gleaning at RSZ height (within 10 m of the blades), 24 were hawking at RSZ height, again at times within 10 m of the blades, and the remaining 83 observations were of aerial foraging at various heights. All behaviours were angled such that they avoided directly interacting with the rotating blades, and these behaviours could also be defined as microavoidance. Hereon, we consider the submeter avoidance as nanoavoidance.



Figure 11. Peregrine Falcon patrolling at the turbine (blades were not moving).



Figure 12. Cape May Warbler chasing a moth (blades were not moving).

Common Name	Scientific Name	#	Common Name	Scientific Name	#
Shorebird species		1	Bay-breasted Warbler	Setophaga castanea	1
Great Black-backed Gull	Larus marinus	1	Palm Warbler	Setophaga palmarum	1
Peregrine Falcon	Falco peregrinus	5	Setophaga species		3
Corvid species		1	Passerine species		13
Brown Creeper	Certhia americana	3	Bird species		9
Winter Wren	Troglodytes hiemalis	2	Silver-haired Bat	Lasionycteris noctivagans	1
Wren species	0 2	1	Hoary Bat	Lasiurus cinereus	1
American Pipit	Anthus rubescens	1	Bat species		24
American Redstart	Setophaga ruticilla	1	TOTAL		70
Cape May Warbler	Setophaga tigrina	1			

Table 2. Species or species groups observed showing nanoavoidance with moving blades.

Gulls were seen to approach the turbine then turn away. On 7 occasions, a gull approached the nacelle to perch and, on all occasions, the blades were not moving. There were 15 instances of gulls making a high flyover above the RSZ most (n=9) of which were when the blades were moving. There were 32 instances where gulls were seen within reach of the RSZ of which 28 were when blades were not moving. Great Black-backed Gull (*Larus marinus*) was also observed successfully navigating moving blades (nanoavoidance) although it was buffeted by the air draught.

Besides gulls, there were 9 other species or species groups observed approaching the turbine to perch (Table 3) including a woodpecker species and an Osprey (*Pandion haliaetus*).

No bird or bat collisions were observed. When the turbine blades were moving, all observed birds and bats avoided collisions while foraging within the RSZ. Two individuals (1 bird and 1 bat) appeared to be pushed off course from the turbine blade by the force of air movement. Both individuals recovered and continued flying. The bat revisited the blades before leaving the turbine.

WindEurope Annual Event 2023

Journal of Physics: Conference Series

Flight heights and flight velocities were generated for 33 species/species groups (see Table B1). Sample sizes are small, but, unsurprisingly, because the system was monitoring the RSZ, most flight heights generated were at rotor height.




Figure 13. Nanoavoidance using adjustment of direction—the track goes parallel to the moving blades until the animal goes through the rotor swept area (image generated by a composite of thermographic images).




Figure 14. Nonvisible nanoavoidance (image generated by a composite of thermographic images).




Figure 15. Nanoavoidance using adjustment of speed (image generated by a composite of thermographic images).

Common Name	Scientific name	#	Common Name	Scientific name	#
Laughing Gull	Leucophaeus atricilla	1	Cape May Warbler	Setophaga tigrina	4
Large Gull species	_	2	Pine Warbler	Setophaga pinus	5
Small Gull species		1	Yellow-rumped Warbler	Setophaga coronata	1
Osprey	Pandion haliaetus	8	Setophaga species		25
Peregrine Falcon	Falco peregrinus	17	Passerine species		117
Raptor species		2	Bird species		28
Northern Flicker	Colaptes auratus	1			

Table 3. Species or species groups observed perching.

4. Discussion

In this study we successfully used a novel multi-sensor system for monitoring bird and bat movement in the offshore environment. This approach provided unprecedented detail on bird movement offshore and provided new and surprising observations of land bird species using turbines to rest or forage. Such species included Northern Flicker and Brown Creeper (*Certhia americana*), neither of which have been recorded this far from shore (23 nautical miles) in the USA. There were other migrant passerines that might not be expected to be found so far from shore, such as American Robin (*Turdus migratorius*), but the shape of the coastline might encourage such species to make a shortcut when traveling between northern US states such as Massachusetts and Rhode Island to Virginia and North Carolina. In addition, the system provided new insights into bird behavior around turbines—we documented a high abundance of insects around the turbines, which provided a potentially important food source for birds and bats. At the same time, birds showed a high degree of avoidance of turbines with no recorded instances of collision in the study. These results have important implications for assessing exposure and collision risk in this remote and poorly studied environment.

Across bats and birds and all sensor types, video recorded 1,133 (72%) detections (see Table A1). For birds, terns were only recorded by the acoustic sensors and were not in the video viewshed, which is smaller than the reach of the acoustic sensors. All behaviours observed in gulls suggest that gull species can navigate safely around wind turbines, are seemingly more likely to approach turbines when the blades are not moving, and are more likely to keep above the RSZ when the blades are moving. These demonstrations of avoidance and apparent low collision rates for gulls are supported by other research [18], [19], [20], [21], [22], [23].

The presence of insects in the vicinity of turbines is assumed to be at least partially responsible for bird and bat activity around turbines [6], [24]. Nevertheless, we are unaware of studies that have documented insects and their possible influence on birds and bats around offshore turbines. Here, we recorded an unexpectedly high number of insect observations (>7,000) along with a high frequency of foraging behaviours associated directly or indirectly with this insect biomass. Long-distance migrations over the ocean have been documented in a number of insect species, especially among relatively large species in the orders Lepidoptera, Orthoptera, and Odonata [25], [26], [27]. Nevertheless, because of the obvious logistical challenges of recording insects in the offshore environment, very little is known about the precise routes, timing, and ecology of these migrations. Furthermore, surveys show that these larger insects comprise only a tiny fraction, perhaps less than 5%, of aerial insects in offshore waters, with smaller species of Diptera, Hymenoptera, and Homoptera being dominant [25]. Therefore, overall insect abundance around the turbines was clearly much higher than documented by our study and further research on the insect community composition, source, and seasonality could be valuable in understanding how the presence of this food source impacts bird and bat species around offshore turbines.

We recorded 113 observations of activity within 10 m of the moving blades and 70 observations where interactions with moving turbine blades were within 1 m. We call these avoidance measures within 1 m of the blade nanoavoidance. As research continues over the next 2 years and with continuous coverage, a significant number of new observations are anticipated, and a closer scrutiny of foraging and avoidance behaviours should be feasible.

Migrant songbirds and shorebirds, which would otherwise fly directly to their wintering sites, now encounter potential sites for perching and foraging. Although these turbine sites provide a novel opportunity to feed, which may benefit insectivores and omnivores by enabling them to reach migration destinations in better fitness, the consequences of a potentially delayed arrival are unknown (positive, negative, or neutral). As such, more work is needed to determine how these interactions with turbines impact the overall fitness of individual birds and bird populations. Our results suggest a high level of micro- and nanoavoidance of turbine blades by birds, which has potential implications when assessing risk. These turbine platforms are continuously lit at night as required by 33 CFR 67.05-15 which states "Obstruction lights shall be displayed at all times between the hours of sunset and sunrise". These lights

WindEurope Annual Event 2023 Journal of Physics: Conference Series

appear to be flashing amber lights. Without doubt, the drivers of insect activity at offshore wind turbines deserve further investigation.

5. Conclusions

This initial study comprised only 6 active monitoring months. However, these unique data already provide key information on the timing and location of bird migrations, attraction, and foraging activities in the vicinity of wind turbines and the species involved. The results increase both our knowledge of bird ecology and our understanding of which bird species might be sensitive to future developments in offshore wind. Thus far this short study, which spanned the main period for fall migratory movements offshore along the eastern US Atlantic coast, has shown high avoidance by migratory songbirds of moving turbine blades and is the first study to incorporate a camera resolution sufficient to record small songbird activity around offshore turbines.

2507 (2023) 012006 doi:10.1088/1742-6596/2507/1/012006

Appendix A

Table A1. Bird and bat detections by sensor recorded and by day or night (highlighted species were observed foraging)

						Total	
Common Name	Scientific Name	Acoustic	MOTUS	Video	Day	Night	Total
BIRD					,	8	
Semipalmated Plover	Charadrius semipalmatus		2		0	2	2
Semipalmated Sandpiper	Calidris pusilla		1		ů 0	1	1
Spotted Sandpiper	Actitis macularius	1	1		0	1	1
Solitary Sandpiper	Tringa solitaria	1			Ő	1	1
Upland Sandpiper	Bartramia longicauda	3			1	2	3
Shorebird species	Buill anna longleanaa	5		3	3	0	3
Skua species				1	1	0	1
Laughing Gull	Leucophaeus atricilla			10	9	1	10
Herring Gull	Larus argentatus	1		8	9	0	9
Great Black-backed Gull	Larus marinus	1		3	3	0	3
Large Gull species	Eurus marmus			16	14	2	16
Small Gull species				3	2	1	3
Gull species				10	29	1	10
Royal Tern	Thalasseus maximus	1		10	9	1	10
Osprey	Pandion haliaetus	1		8	8	0	8
Merlin	Falco columbarius			8 1	8 1	0	8 1
				53	52	1	53
Peregrine Falcon	Falco peregrinus			33	32	0	
Raptor species Northern Flicker	Colored an annual a						3
	Colaptes auratus			1	1	0	1
Corvid species				2	1	-	2
Hirundine species				3	3	0	3
Brown Creeper	Certhia americana			10	10	0	10
Winter Wren	Troglodytes hiemalis			17	17	0	17
Wren species	<i>m</i> 1 · ·	2		1	1	0	1
American Robin	Turdus migratorius	2		2	4	0	4
American Pipit	Anthus rubescens			1	1	0	1
Northern Waterthrush	Parkesia noveboracensis	1			1	0	1
Blue-winged Warbler	Vermivora cyanoptera			1	1	0	1
Black-and-white Warbler	Mniotilta varia	2		13	13	2	15
American Redstart	Setophaga ruticilla	1		3	3	1	4
Cape May Warbler	Setophaga tigrina			112	110	2	112
Northern Parula	Setophaga americana	2		1	2	1	3
Magnolia Warbler	Setophaga magnolia	1		4	4	1	5
Bay-breasted Warbler	Setophaga castanea	2		7	7	2	9
Blackburnian Warbler	Setophaga fusca			5	5	0	5
Palm Warbler	Setophaga palmarum	1		13	14	0	14
Pine Warbler	Setophaga pinus			27	27	0	27
Yellow-rumped Warbler	Setophaga coronata			16	16	0	16
Kirtland's Warbler	Setophaga kirtlandii			1	1	0	1
Setophaga species				171	167	4	171
Parulidae species				6	6	0	6
Rose-breasted Grosbeak	Pheucticus ludovicianus	12		10	21	1	22
Passerine species				271	249	22	271
Unidentified bird species				158	120	38	158
BAT							
Silver-haired bat	Lasionycteris noctivagans	233		1	155	79	234
Hoary bat	Lasiurus cinereus	80		2	9	73	82
Eastern Red bat	Lasiurus borealis	86		4	49	41	90
Unknown low frequency species		13			6	7	13
Bat species				103	15	88	103
TOTAL		443	3	1085	1154	377	1531
Percent of TOTAL		28.9%	0.2%	70.9%	75.4%	24.6%	
						-	

WindEurope Annual Event 2023

Journal of Physics: Conference Series

Appendix B

			-	0 0	Height (m above sea				
			No. Null	No. with	level)		e sea	Velocity (m/s)	
Subtype	Common Name	Ν	Values	Value	Median	Min	Max	Median Min Max	
Shorebird	Shorebird species	2	1	1	35.1	35.1	35.1	5.0 5.0 5.0	
Skua	Skua species	1	0	1	107.9	107.9	107.9	32.1 32.1 32.1	
Gull	Laughing Gull	5	3	2	100.0	86.7	113.4	30.5 19.3 41.7	
Gull	Herring Gull	7	3	4	100.2	91.9	151.0	34.9 22.9 61.2	
Gull	Great Black-backed Gull	3	2	1	106.4	106.4	106.4	58.3 58.3 58.3	
Gull	Large Gull species	8	3	5	131.0	78.7	174.0	36.9 16.8 71.7	
Gull	Gull species	6	3	3	86.9	85.8	174.0	25.8 17.4 28.1	
Raptor	Merlin	1	1	0					
Raptor	Peregrine Falcon	24	10	14	74.4	33.0	114.2	21.6 4.0 35.8	
Corvid	Corvid species	1	0	1	59.9	59.9	59.9	12.2 12.2 12.2	
Hirundine	Hirundine species	2	0	2	46.8	45.4	48.1	6.7 6.3 7.1	
Passerine	Brown Creeper	8	3	5	32.0	28.0	78.8	9.8 4.8 35.1	
Passerine	Winter Wren	6	3	3	27.2	27.1	28.6	3.5 3.0 5.6	
Passerine	Wren species	1	0	1	31.0	31.0	31.0	9.1 9.1 9.1	
Passerine	American Robin	1	1	0					
Passerine	American Pipit	1	1	0					
Passerine	Blue-winged Warbler	1	1	0					
Passerine	Black-and-white Warbler	12	8	4	32.3	26.9	39.0	3.6 2.3 6.7	
Passerine	American Redstart	3	1	2	44.8	40.4	49.2	20.8 11.5 30.0	
Passerine	Cape May Warbler	34	22	12	29.9	26.7	35.7	5.7 3.8 8.2	
Passerine	Magnolia Warbler	4	4	0					
Passerine	Bay-breasted Warbler	7	2	5	31.1	28.2	37.7	4.8 3.3 11.4	
Passerine	Blackburnian Warbler	4	2	2	29.1	26.7	31.5	7.0 6.4 7.6	
Passerine	Palm Warbler	10	7	3	28.6	28.5	29.3	4.5 4.2 6.9	
Passerine	Pine Warbler	3	1	2	27.3	27.0	27.6	3.6 3.0 4.2	
Passerine	Yellow-rumped Warbler	11	8	3	37.7	28.8	41.9	5.9 4.0 6.7	
Passerine	Setophaga species	37	25	12	37.2	27.5	55.3	7.4 2.7 11.4	
Passerine	Parulidae species	6	3	3	33.4	31.4	46.9	6.1 5.0 6.6	
Passerine	Rose-breasted Grosbeak	9	4	5	32.4	26.8	48.3	5.4 3.4 8.3	
Passerine	Passerine species	59	33	26	37.8	24.0	110.0	7.9 0.1 49.1	
Unid. Avian	Unidentified bird species	42	15	27	50.5	25.5	127.4	10.1 1.0 53.2	
Bat	Bat species	36	10	26	97.8	39.7	130.4	29.2 5.8 50.0	

Table B2. Summary of flight heights and velocities

2507 (2023) 012006

Acknowledgments

We would like to thank the Dominion Energy team and the CVOW project for their continuing support of this research, particularly Scott Lawton, Tony Taylor, Stewart Lamerdin, and Matt Overton. We would also like to thank SGRE particularly Adam Cross and Francis Ackerman for coordinating site visits, and Charlie Donadio and his team from Fast Ferry who so expertly and safely get our team to the turbines for these deployments and retrievals. We thank BOEM for supporting the initial development of the first ATOM system and our Normandeau team including our hardware and software engineers lead by Karen Gilland and Chris Ribe for helping us move development of the system forward.

References

- [1] https://www.whitehouse.gov/briefing-room/statements-releases/2021/03/29/fact-sheet-bidenadministration-jumpstarts-offshore-wind-energy-projects-to-create-jobs/
- [2] US Department of Energy 2016 Wind vision: a new era for wind power in the United States. Available from: https://www.energy.gov/eere/wind/wind-vision-1
- [3] Normandeau Associates Inc 2014 Acoustic Monitoring of Temporal and Spatial Abundance of Birds Near Outer Continental Shelf Structures: Synthesis Report (Herndon, VA: U.S. Dept. of the Interior, Bureau of Ocean Energy Management) BOEM 2014-004
- [4] Johnson J B, Gates J E and Zegre N P 2011 Monitoring seasonal bat activity on a coastal barrier island in Maryland, USA *Environ. Monit. Assess* **173** 685–99
- [5] Pelletier S and Peterson T 2013 Wind Power and Bats Offshore: What are the Risks? A Current Understanding of Offshore Bat Activity (Providence, RI: Presentation to the American Wind Power Association Offshore Wind Power) October 2013
- [6] Pelletier S K, Omland K, Watrous K S and Peterson T S 2013 Information Synthesis on the Potential for Bat Interactions with Offshore Wind Facilities, Final Report (Herndon, VA: U.S. Dept. of the Interior, Bureau of Ocean Energy Management, Headquarters) OCS Study BOEM 2013-01163 p 119
- [7] Peterson T 2016 Long-term Bat Monitoring on Islands, Offshore Structures, and Coastal Sites in the Gulf of Maine, mid-Atlantic, and Great Lakes Report by Stantec Consulting for US Department of Energy
- [8] Desholm M and Kahlert J 2005 Avian collision risk at an offshore wind farm *Biol. Lett.* 1 296– 98 Available from: https://doi.org/10.1098/rsbl.2005.0336
- [9] Drewitt A L and Langston R H W 2006. Assessing the impacts of wind farms on birds *Ibis Lond* 148 29–42 Available from: https://doi.org/10.1111/j.1474-919X.2006.00516.x
- [10] Everaert J and Stienen E W M 2007 Impact of wind turbines on birds in Zeebrugge (Belgium) Biodivers. Conserv. 16 3345–59 Available from: https://doi.org/10.1007/978-1-4020-6865-2_8
- [11] Masden E A, Haydon D T, Fox A D and Furness R W 2010 Barriers to movement: modelling energetic costs of avoiding marine wind farms amongst breeding seabirds *Mar. Pollut. Bull.* 60 1085–91 Available from: https://doi.org/10.1016/J.MARPOLBUL.2010.01.016
- [12] Furness R W, Wade H M and Masden E A 2013 Assessing vulnerability of marine bird populations to offshore wind farms. J. Environ. Manag. 119 56–66 Available from: https://doi.org/10.1016/j.jenvman.2013.01.025
- [13] Vanermen N, Onkelinx T, Courtens W, van de walle M, Verstraete H and Stienen E W M 2015 Seabird avoidance and attraction at an offshore wind farm in the Belgian part of the North Sea. *Hydrobiologia* 756 51–61 Available from: https://doi.org/10.1007/s10750-014-2088-x
- [14] Pettersson J 2005 The Impact of Offshore Wind Farms on Bird Life in Southern Kalmar Sound, Sweden, a Final Report Based on Studies 1999–2003 (Sweden: Lund University) pp 128
- [15] Desholm M 2006 Wind Farm Related Mortality Among Avian Migrants: a Remote Sensing Study and Model Analysis PhD thesis (Denmark: University of Copenhagen) 132 pp
- [16] Skov H, Heinänen S, Norman T, Ward R M, Méndez-Roldán S and Ellis I 2018 *ORJIP Bird Collision and Avoidance Study, Final report April 2018* (United Kingdom: The Carbon Trust)

- [17] StormGeo 2022 Availablve from: https://www.stormgeo.com/company/who-we-are/
- [18] Krijgsveld K L, Fijn R C, Japink M, van Horssen P W, Heunks C, Collier M P, Poot M J M, Beuker D and Dirksen S 2011 Effect Studies Offshore Wind Farm Egmond aan Zee Final Report on Fluxes, Flight Altitudes and Behaviour of Flying Birds (Culemborg: Bureau Waardenburg) Rapport 10–219
- [19] Thaxter C B, Ross-Smith V H, Bouten W, Masden E A, Clark N A, Conway G J, Barber L, Clewley G C and Burton N H K 2018 Dodging the blades: new insights into three-dimensional space use of offshore wind farms by lesser black-backed gulls Larus fuscus *Mar. Ecol. Prog. Ser.* 587 247–53
- [20] Furness R W 2019 Avoidance rates of herring gull, great black-backed gull and common gull for use in the assessment of terrestrial wind farms in Scotland *SNH* Research Report No 1019
- [21] Thaxter C B, Conway G J, Burton N H K, Ross V H, Willem S, Masden E A, et al 2019 Avian vulnerability to wind farm collision through the year: insights from lesser black-backed gulls (Larus fuscus) tracked from multiple breeding colonies. J. Appl. Ecol. 2019 1–13
- [22] Leemans J J, van Bemmelen R S A, Middelveld R P, Kraal J, Bravo Rebolledo E L, Beuker D, Kuiper K and Gyimesi A 2022 Bird Fluxes, Flight- and Avoidance Behaviour of Birds in Offshore Wind Farm Luchterduinen (Culemborg: Bureau Waardenburg) Report 22-078
- [23] Tjørnløv R S, Skov H, Armitage M, Barker M, Cuttat F and Thomas K 2023 Resolving Key Uncertainties of Seabird Flight and Avoidance Behaviours at Offshore Wind Farms. Final Report for the study period 2020-2021 Prepared for Vattenfall Available from: https://group.vattenfall.com/uk/contentassets/1b23f720f2694bd1906c007effe2c85a/aowfl_ab erdeen_seabird_study_final_report_20_february_2023.pdf
- [24] de Jong J, Millon L, Håstad O and Victorsso J 2021 Activity pattern and correlation between bat and insect abundance at wind turbines in south Sweden Animals 11 3269 Available from: https://doi.org/10.3390/ani11113269
- [25] Bowden J, Johnson C G 1976 Migrating and Other Terrestrial Insects at Sea pp 97–117 ed L Cheng Marine Insects (Amsterdam-Oxford: North-Holland Publishing Company; New York: American Elsevier Publishing Company)
- [26] Russell R W, May M L, Soltesz K L and Fitzpatrick J W 1998 Massive swarm migrations of dragonflies (Odonata) in eastern North America Am. Midl. Nat. 140 235–342
- [27] Srygley R B and Dudley R 2008 Optimal strategies for insects migrating in the flight boundary layer: mechanisms and consequences *Integr. Comp. Biol.* **48** 119–33